# **Congress Information**

Congress Title:	The 12th Asian Congress of Abdominal Radiology (ACAR2025)	
Date:	June 27 (Fri) – 29 (Sun), 2025	
Venue:	Hyogo Prefectural Awaji Yumebutai International Conference Center 1 Yumebutai, Awaji City, Hyogo 656-2306, Japan	
Official Language:	English & Japanese (AI translation)	
Hosted by:	Asian Society of Abdominal Radiology (ASAR) Japanese Society of Abdominal Radiology (JSAR)	
Joint Meeting:	The 38th Annual Meeting of the Japanese Society of Abdominal Radiology (JSAR)	

### Scientific Secretariat

Department of Radiology, Kobe University Graduate School of medicine 7-5-2, Kusunoki-cho, Chuo-ku, Kobe, Hyogo, JAPAN, 650-0017

### **Conference Secretariat**

Convention Linkage, Inc. Address: 8-2-6 Uehonmachi, Tennoji-ku, Osaka 543-0001, Japan TEL: +81-6-6772-6389 FAX: +81-6-6772-7600 EMAIL: acar2025@c-linkage.co.jp Website: https://www.c-linkage.co.jp/acar2025/

### Venue Information

### Name Badge

Each participant will receive a name badge at the registration desk. The badge must be worn at all times to enter meeting rooms.

### Luncheon Symposium

Boxed lunches will be served at each luncheon symposium on a first-come, first-served basis. No ticket system will be used.

### Message Board

Located near the registration desk. Please check it periodically for updates and participant messages.

### No-Smoking Policy

Smoking is strictly prohibited within the congress venue.

### Mobile Phones

Please turn off or set all mobile phones and electronic devices to silent mode before entering meeting rooms.

# Registration

### **Registration Desk**

First floor Entrance Lobby, Awaji Yumebutai International Conference Center 8:00-18:00, Friday, June 27 7:30-18:00, Saturday, June 28 7:30-12:00, Sunday June 29

### **Registration Fee**

Category	On-site May 16 - Jun. 29, 2025
Physician	JPY35,000
Non-Physician/company	JPY35,000
JSAR member	JPY20,000
Trainee/Graduated Student Allied Health Professionals (Radiologist and Other)	JPY12,000
Medical School Student	JPY5,000
Accompanying Guest	JPY5,000

The following are included in the registration fee

#### **Regular Registrant**

- Access to all Congress Sessions
- Access to the Exhibition Site
- Abstract Book
- Congress Bag
- Coffee Breaks
- Congress Reception (June 27)

#### Accompanying Person

- Access to the Exhibition Site
- Coffee Breaks
- Opening Ceremony
- $\cdot$  Closing Ceremony
- Congress Reception (June 27)

# Scientific Program Overview

### **Honorary Lecturers**



Jaap Stoker, Amsterdam, the Netherlands



Francesco Giganti, London, U.K.

### Scientific Exhibition

Date: June 27, Friday, 17:00-18:00 Place: B1F Lobby

#### Interactive Lecture

ASAR(APIWG)-ESUR Collaboration Session PI-RADS Interactive Lecture Moderator: Satoru Takahashi Opening Remarks: Masahiro Jinzaki Lecturer: Young Taik Oh Case Presenters: Tsutomu Tamada • Yoshiko Ueno Commentators :Young Taik Oh • Tsutomu Tamada • Yoshiko Ueno

### Luncheon, Morning & Tea Time Seminar

Date	Seminar name	Lecturers	Place
June 27 (Fri)	Luncheon Seminar 1Masaaki AkahaSponsored by Boston MedicalDaisuke TsuruSciences, Inc.Mototaka Miya		Room A
	Luncheon Seminar 2 Sponsored by Bayer Yakuhin, Ltd.	Yoshito Tsushima/ Tetsuya Minami/ Katsuyohi Ito	Room B
	Tea Time Seminar 1 Sponsored by GE HealthCare Japan	Takamichi Murakami/ Dai Inoue/ Kengo Yoshimitsu	Room A
	Tea Time Seminar 2 Sponsored by Bracco Japan CO., Ltd.	Satoshi Kobayashi/ Yuko Nakamura	Room B

June 28 (Sat.)	Morning Seminar 1 Sponsored by Nemoto Kyorindo Co., Ltd	Takamichi Murakami/ Tomoaki Ichikawa	Room A
Sponsored by AIRS Medical Japan		Keitaro Sofue/ Boryeong Jeong/ Yoshiko Ueno	Room B
Luncheon Seminar 3 Sponsored by GE HealthCare Pharma Limited		Masahiro Jinzaki/ Atsushi Nakamoto	Room A
Luncheon Seminar 4 Sponsored by Fuji Pharma Co.,Ltd.		Kousei Ishigami/ Yasunori Nagayama/ Katsuhiro Sano	Room B
Tea Time Seminar 3 Sponsored by Philips Japan, Ltd.		Akihiro Nishie/ Kazuto Kozaka/ Kazuhiro Katahira	Room A
	Tea Time Seminar 4 Sponsored by Guerbet Asia Pacific Ltd	Shu-Huei Shen/ JaeSeung Shin/ Aki Kido	Room B
June 29 (Sun.)	Luncheon Seminar 5 Sponsored by CANON MEDICAL SYSTEMS CORPORATION	Tsutomu Tamada/ Hideki Ota/ Satoshi Goshima	Room A

### Session Codes

Session	Session Code
Honorary Lecture	HL
Special Lecture	SL
ASAR(APIWG)-ESUR Collaboration Session	AE
JSAR-SAR Session	JS
ACAR Lecture	AL
Scientific Session (ACAR)	AO AP
Scientific Session (JSAP)	JO JP
Luncheon Seminar	LS
Tea Time Seminar	TS
Morning Seminar	MS

### Official Program

### **Opening Ceremony**

Gold Medal Award Ceremony Room A & Room B June 27 (Fri) 10:10-10:40

### JSAR Uchida Award Session and JSAR official Announcement

Room A June 28 (Sat.), 12:50-14:00

### **Closing Remarks**

Award Ceremony	
Room A & Room B	June 29 (Sun), 12:45

### Social Program

### Congress Reception

Grand Nikko Awaji, Grand Ballroom "STELLA" June 27 (Fri), 18:00~

### **Business meeting**

JSAR Executive Committee

Room A June 27 (Fri), 12:50-13:20

### ASAR General Assembly

Room A

June 27 (Fri), 15:30-15:50

# **Guidelines for Moderators/Presenters**

### For Moderators

Please come to the session room and be seated at Next Moderator's Seat in the front row 15 minutes before the start of your session.

Please start and end your session at the appointed time. Punctuality is appreciated. Further details will be informed by email to each moderator in advance.

### For Oral Presenters

### Presentation Time

Invited Lectures: as informed in advance Scientific sessions: 9 minutes (Presentation: 5 minutes, Q&A: 4 minutes)

### PC Preview

Please check your presentation data at PC Preview Center 30 minutes prior to the start of your session.

At the front of the 2nd floor main hall 8:00-18:00, Friday, June 27 7:30-18:00, Saturday, June 28 7:30-12:00, Sunday June 29

### Important Notes Regarding Presentations

• The screens in the presentation hall are compatible with a 16:9 aspect ratio. Therefore, we recommend creating your slides in 16:9. While 4:3 projection is possible, please be aware that the screen size will be smaller.

### [For those bringing their own data]

- Presentations will be conducted using the Windows PowerPoint software. Please bring your presentation data on a USB flash drive (CD-R and DVD-R will not be accepted).
- The following versions of PowerPoint will be available: Windows PowerPoint: 2010 2021, 365
  - \* If you are creating your presentation data on a Macintosh, please bring your own PC.
- Please use standard fonts that come with the OS. To prevent layout disruption, we recommend using the following fonts:

Recommended Fonts for Japanese: MS Gothic, MSP Gothic, MS Mincho, MSP Mincho Recommended Fonts for English: Century, Century Gothic, Arial, Arial Black, Times New Roman

Using fonts other than the above may cause issues such as misaligned text or paragraphs, garbled text, or text that does not display.

- If you are using videos, please save the video files in the same folder as your PowerPoint file. Please prepare your video files in a format that works with Windows Media Player 12 (standard codecs) (Recommended: mp4).
- \* AVI and MOV files may not play depending on the codec.
- \* If you are using videos, we recommend bringing your own PC.
- Please note that audio cannot be used.
- Presenter View cannot be used. If you need presentation notes, please bring a printout with you.
- The presentation data we receive will be deleted by the after the conference ends.

### [For those bringing their own PC]

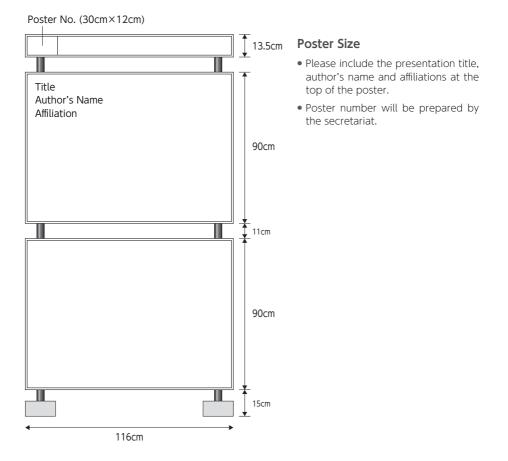
- If you are bringing your own PC, please take it yourself to the PC operator seat in the presentation hall (left side facing the stage) after your data has been checked at the PC reception.
- $\cdot$  If you are bringing your own PC, please ensure that it is capable of external display output.

Please bring your power adapter to prevent battery depletion. Please also ensure that any startup passwords are removed, as your PC may need to be restarted.

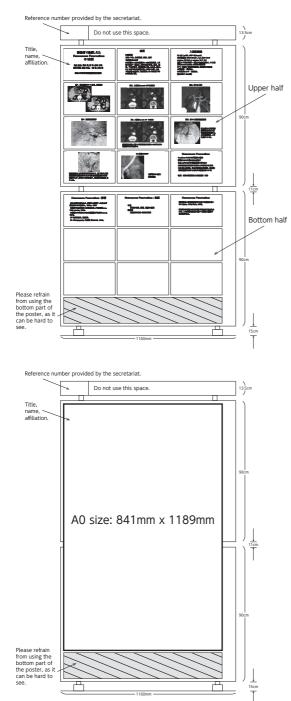
- If your output terminal is not HDMI, please bring your own adapter. The secretariat does not provide conversion adapters.
- \* Connections other than HDMI, such as miniHDMI, microHDMI, and Mini DisplayPort, are not supported.
- The screens in the presentation hall are compatible with a 16:9 aspect ratio. Therefore, we recommend creating your slides in 16:9. While 4:3 projection is possible, please be aware that the screen size will be smaller.
- Please ensure in advance that your screen displays correctly within those conditions. Please note that audio cannot be used.
- Presenter View cannot be used. If you need presentation notes, please bring a printout with you.
- Please disable screen savers, virus checks, and power-saving settings (including Hot Corners for Macintosh) in advance.

### For Poster Presenters

Please create the poster according to the following guidelines.



The 12th Asian Conference of Abdominal Radiology (ACAR2025)



## A4-Sized Poster Arrangement

- When using A4-sized papers, please arrange them in a 3x4 layout for the upper section and a 3x3 layout for the lower section, for a maximum of 21 sheets.
- On the top-left sheet of the upper section, please include the title, author's name, and author's affiliation.
- Please leave the topmost part blank, as it will be used by the secretariat to display the reference number.
- Additionally, avoid using the bottommost row, as it may be difficult for attendees to view from a distance.

## A0-Sized Poster Arrangement

- It is also possible to use a single A0-sized sheet instead of multiple A40-sized sheets.
- In this case, please write the title, author's name, and author's affiliation in the upper-left part of the sheet.
- As with the previous example, leave the topmost part blank for the reference number provided by the secretariat.
- Additionally, avoid using the bottommost section, as it may be difficult for attendees to see from a distance.

### ACAR Poster Presentation 17:00-17:20 Friday, June 27

During the session, please stand by your poster and answer any questions from the participants.

### • JSAR Poster Presentation 17:20-18:00 Friday, June 27

Poster discussions will be held. For each session, please follow the modelator's instructions: 4 minutes for presentation and 2 minutes for Q&A.

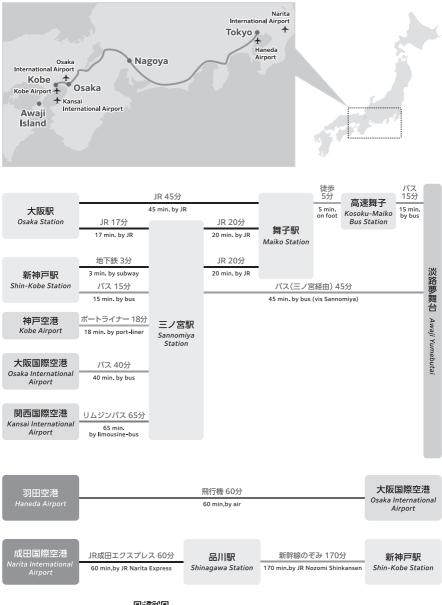
#### • Putting on & Removal of Poster

Putting on: 8:00-11:00 Friday, June 27 Removal: 12:45-13:30 Sunday, 29 June

Note:

- Posters left after removal hours will be disposed by the secretariat.
- Please do not send posters to the secretariat before the meeting. The secretariat cannot be responsible for any loss or mishandling.

## Access

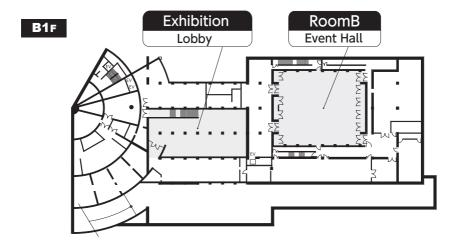


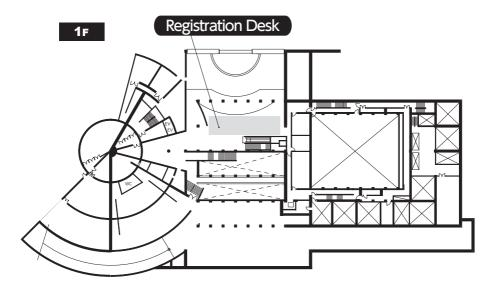
Bus Information

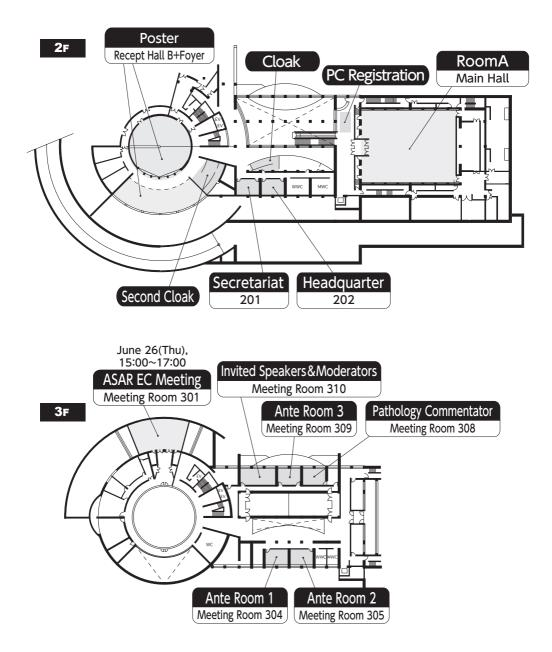


# Floor Plan

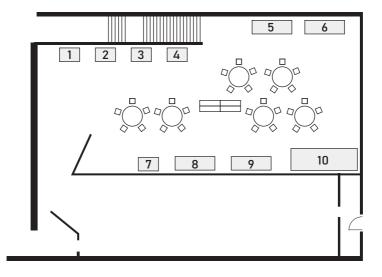
Hyogo Prefectual Awaji Yumebutai International Conference Center





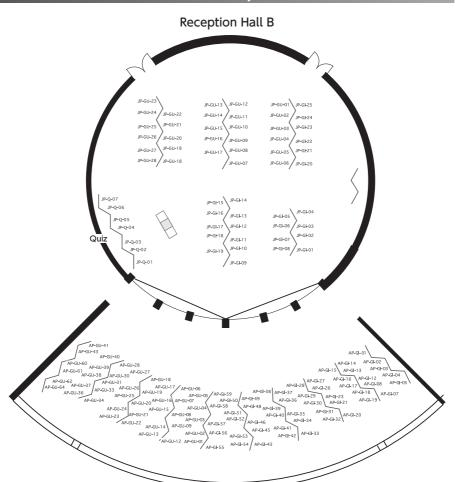


## B1F Hyogo Prefectual Awaji Yumebutai International Conference Center Lobby



No.	Exhibition	
1	FUJIFILM Medical Co., Ltd.	
2	Shimadzu Corporation	
3	KONICA MINOLTA JAPAN, INC.	
4	CANON MEDICAL SYSTEMS CORPORATION	
5	Fuji Pharma Co.,Ltd.	
6	GE HealthCare Japan Corporation	
7	Guerbet Asia Pacific Ltd.	
8	Siemens Healthcare K.K.	
9	Philips Japan, Ltd.	
10	Boston Medical Sciences, Inc.	

# Poster Layout



### **Reception Hall B Foyer**

38JS	SAR Poster (R	eception Hall B)	AC
JP-GI-	01~JP-G <b>I</b> -04	Liver 1	AP-
JP-GI-	05~JP-G <b>I</b> -08	Liver 2	AP-
JP-GI-	09~JP-G <b>I</b> -14	Gallbladder, Pancreas	AP-
JP-GI-	15~JP-G <b>I</b> -19	Spleen, Retroperitoneum	AP-
JP-GI-	20~JP-G <b>I</b> -25	Digestive Tract, Mesentery, Abdominal Cavity	AP-
JP-GL	-01~JP-GU-06	Kidney, Adrenal Gland, Retroperitoneum	AP-
JP-GL	-07~JP-GU-12	Bladder, Prostate, Testis	AP-
JP-GL	-13~JP-GU-17	Uterus	AP-
JP-GL	-18~JP-GU-22	Uterus, Over Fallopian Tube 1	AP-
JP-GL	-23~JP-GU-28	Uterus, Over Fa <b>ll</b> opian Tube 2	AP-
JP-Q-	01~JP-Q-07	Quiz	AP-

### ACAR2025 Poster (Reception Hall B Foyer)

AP-GI-01~AP-GI-05	Emergency and IR
AP-GI-07~AP-GI-29	Gastrointestinal tracts
AP-GI-30~AP-GI-46	Liver
AP-GI-48~AP-GI-51	Mesentery and peritoneum
AP-GI-52~AP-GI-59	Pancreas and Spleen
AP-GU-01~AP-GU-04	Adrenal and retroperitoneum
AP-GU-05~AP-GU-09	Female reproductive system
AP-GU-12~AP-GU-30	Kidney, ureter and bladder
AP-GU-31~AP-GU-40	Prostate and Testis
AP-GU-41~AP-GU-43	Female reproductive system
AP-GI-60~AP-GI-64	Others

# Program at a Glance

### June 27, 2025 (Friday)

		27, 2025 (Friday)	
	RoomA Main Hall(2F)	RoomB Event Hall (B1F)	Poster Reception Hall B(2F)
8:00 -	8:00-9:00		
-		Registration	
9:00 -	9:00-10:00	9:00-10:00	
-	Scientific Session 1 JSAR-GU Uterus and Ovary	Scientific Session 2 JSAR-GI Gut	
10:00 -	10:10-10:40 Opening Ceremony		
11:00 -	10:40-11:40		
	Honorary Lecture 1 (ACAR-ESGAR)		
12:00 -	11:50-12:40	11:50-12:40	
-	Luncheon Seminar 1	Luncheon Seminar 2	
13:00 -	12:50-13:20 JSAR Executive Committee	12:50-13:20 Scientific Session 3 ACAR-GI Emergency and IR	
- 14:00 -	13:30-14:30 Special Lecture 1	13:30-14:30 Scientific Session 4	
-		ACAR-GI (Gallbladder), Pancreas, and Spleen	
15:00 -	14:40-15:30 JSAR-SAR Session 1	14:40-15:50	
-	15:30-15:50 ASAR General Assembly	Scientific Session 5 JSAR-GU	
16:00 -	16:00-16:50	16:00-16:50	
	Tea Time Seminar 1 CT/MR with the latest technology	Tea Time Seminar 2 Abdominal Imaging	
17:00 -			17:00-18:00
			Poster Session
18:00 -			
-	18:20-		
19:00 -	Congress Reception Grand Nikko Awaji, Grand Ballroom "STELLA"		
		📆 Breakfast 🛛 👖 L	unch box 🛛 😼 Snacl

	RoomA	RoomB	Poster
	Main Hall (2F)	Event Hall (B1F)	Reception Hall B(2F)
- 8:00 -	7:30-8:30	Registration	
9:00 -	8:30-9:30 ACAR Lecture 1 Kidney imaging	8:30-9:30 Scientific Session 6 JSAR-GI Liver	
10:00 -	9:40-10:30 Morning Seminar 1	9:40-10:30 Morning Seminar 2	3
11:00 -	10:40-11:40 JSAR-SAR Session 2	10:40-11:40 Scientific Session 7 JSAR-GU Kidney, urinary tract and retroperitoneum	
12:00 -	11:50-12:40 Luncheon Seminar 3	11:50-12:40 Luncheon Seminar 4	]
13:00 -	12:50-13:40 JSAR Uchida Award Session	12:50-13:50 ACAR Lecture 2 Liver imaging	13:20-13:30 Announcements of ACAR2026
14:00 -	13:40-14:00 JSAR Official Announcement 14:10-14:55 Special Lecture 2 (Keynote presentation)		13:30-13:40 Award Ceremony for the Quiz Winner
15:00 - - 16:00 -	15:10-16:00 Tea Time Seminar 3	15:10-16:00 Tea Time Seminar 4	
17:00 -	16:05-17:05 Scientific Session 8 ACAR-GI Liver	16:05-17:05 Scientific Session 9 ACAR-GU	
- 18:00 -	17:10-18:10 Scientific Session 10 JSAR Preliminary Research	17:10-18:10 Honorary Lecture 2 (ACAR-ESUR)	]
- 19:00 - -			
		🕅 Breakfast 📲	Lunch box 🛛 😼 Snack

### June 28, 2025 (Saturday)

		29, 2029 (Sunday)	
	RoomA	RoomB	Poster
	Main Hall (2F)	Event Hall (B1F)	Reception Hall B(2F)
	7:30-8:30		
8:00 -		Registration	
		-	
-	8:30-9:30	8:30-10:30	
9:00 -	ACAR Lecture 3		
9.00	Obstetrics and Gynecology imaging	ASAR(APIWG)-ESUR	
	, 3, 6 3	Collaboration Session	
	9:40-10:40	PI-RADS	
10:00 -	Scientific Session 11	Interactive Lecture	
	JSAR-GI gallbladder and pancreas		
-			]
11:00 -	10:45-11:45	10:45-11:45	
	Scientific Session 12	Scientific Session 13	
-	ACAR-GI Gastrointestinal tracts	ACAR-GU Urological system	
10.00			1
12:00 -	11:55-12:45		
-	Luncheon Seminar 5		
13:00 -	12:45- Closing Remarks		
-			
14:00 -			
-			
15:00 -			
-			
16:00 -			
-	1		
17:00 -			
-			
18:00 -			
19:00 -			
-			
		🖾 Breakfast 🛛 🕅	unch box 🛛 😼 Snack

### June 29, 2025 (Sunday)